
# **4-H Animal Science Non-Ownership Livestock Project Unit II**



Name	Age	Club Year
Address		
County or City		
Name of Club		
Name of Leader	··	Years in 4-H

**REVISED 2004** 







**PUBLICATION 380-124** 

# Animal Science Non-Ownership Livestock Project Unit II

Jesse Ford, retired Animal Science Department, and Steven Umberger, former Extension Specialist, Animal Science

### Introduction

The Animal Science Project Units I, II, and III are designed for individual 4-H'ers and 4-H clubs that are interested in livestock but do not or cannot have animals of their own.

These are short-term projects and may be followed by other livestock and meats projects or by the Junior Stockman's Project.

These projects may be used in school clubs, community clubs, special project clubs, or on an individual basis.

Meats judging, livestock judging, or participation in the Junior Stockman's contest plus many other activities related to the livestock industry may all result from these Animal Science Projects.

### **Directions**

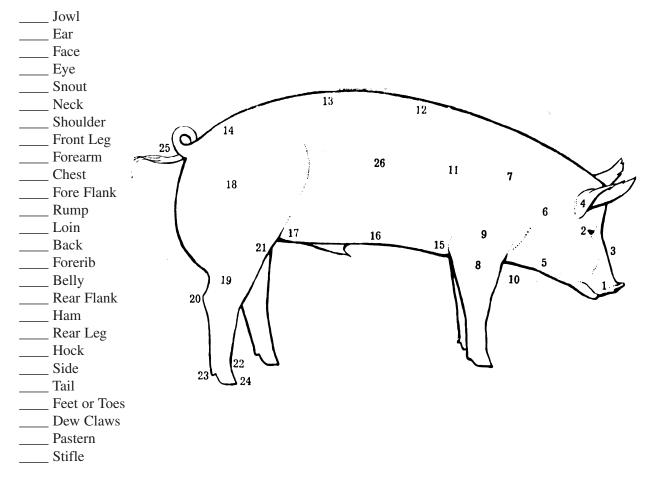
This livestock project is designed for 4-H'ers of the suggested ages of 12-15 who may or may not have animals of their own. It can be completed in a short time and can be followed by more advanced projects designed for 4-H'ers with or without animls of their own.

### **Supporting Literature for this Project:**

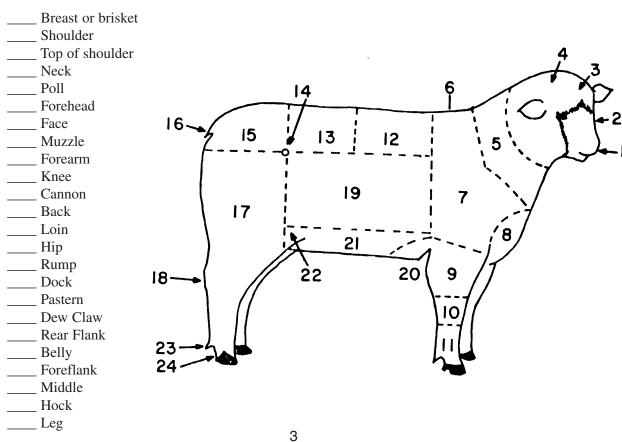
- Local Library
- Livestock or Breed Magazines
- Beef Steer Planning Guide (Publication 400-833)
- Market Lamb Guide (Publication 410-083)
- Market Hog Guide (Publication 414-001)
- 4-H Marvelous Meat! (Publication 388-746)
- Horse Science (CD-201 4-H Sourcebook \$2.95)
- *The Stockman's Handbook* Dr. M. E. Ensminger, The Interstate Printers and Publishers, Inc., Danville, Illinois

### A. Name the parts

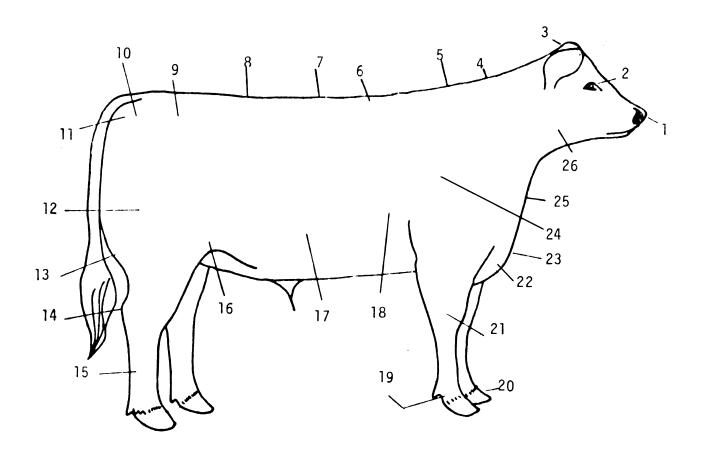
1. Hog - Write the correct number by the proper name.



2. Sheep - Write the correct number by the proper name.

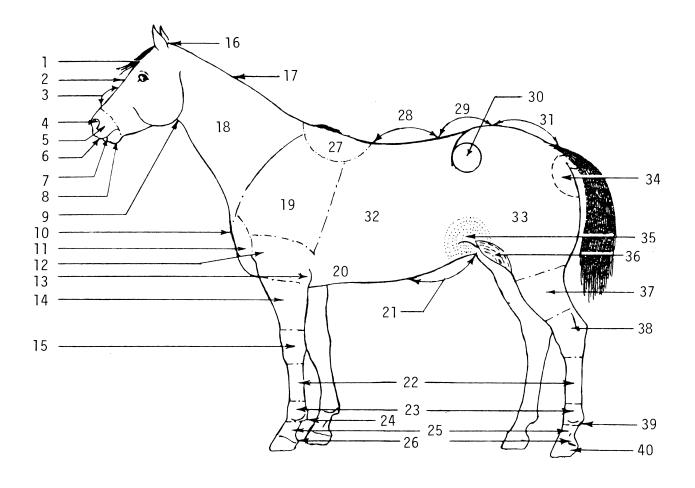


# 3. Cow - Write the correct number by the proper name.



Rump	Muzzle	Flank
Hook	Pins	Hoof
Loin	Quarter	Forearm
Back	Twist	Chest
Crops	Hock	Brisket
Crest	Leg	Shoulder
Neck	Pastern	Dewlap
Poll	Forerib	Jaw
Eves	Middle	

# 4. Horse - Write the correct number by the proper name.



Fetlock	Bridge of Nose	Back
Hoof	Stifle	Loin
Forehead	Cannon	Pastern
Poll	Ankle	Abdomen
Crest	Face	Throat Latch
Hock	Upper Lip	Barrel
Knee	Withers	Girth
Forearm	Rump	Chest
Elbow	Point of Hip	Muzzle
Buttock	Thigh	Lower Lip
Flank	Shoulder	Coronet
Gaskin	Nostril	Fetlock
Neck	Under Lip	
Arm	Point at Shoulder	

# B. Name the wholesale cuts of each species

1. Cow - Write the correct number by the proper name.

Chuck
Shank
Flank

\_\_\_\_ Short Loin

\_\_\_\_ Rump

\_\_\_\_ Fore Quarter

\_\_\_\_ Rib

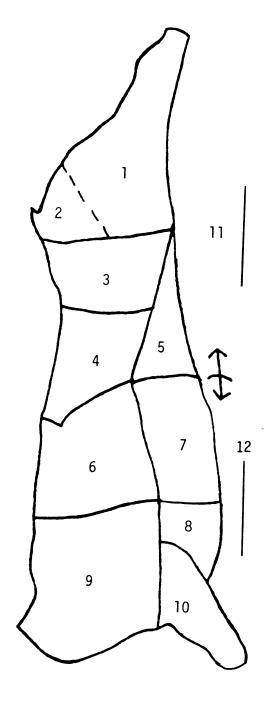
\_\_\_\_ Brisket

\_\_\_\_ Plate

\_\_\_\_ Sirloin

\_\_\_\_ Round

\_\_\_\_ Hind Quarter



2. Hog - Write the correct number by the proper name.

Jow]
JUW

\_\_\_\_ Ham

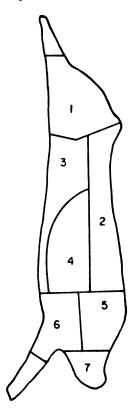
\_\_\_\_ Picnic

\_\_\_\_ Loin

\_\_\_\_ Boston Butt

\_\_\_\_ Belly

\_\_\_\_ Spareribs



3. Sheep - Write the correct number by the proper name.

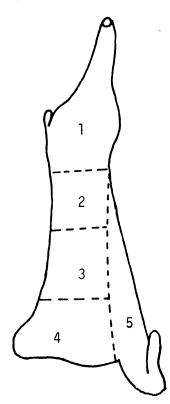
\_\_\_\_ Leg

\_\_\_\_ Breast And Shank

\_\_\_\_ Loin

\_\_\_\_ Shoulder

\_\_\_\_ Rib



### C. Name the parts

### 1. English Saddle - Write the correct number by the proper name.

3 Seat 10 \_\_ Cantle Billets 12 \_\_\_ Saddle flap 9 \_ Gullet 11. 8 \_\_\_ Pommel 6 \_ Panel (full) 13 17 \_\_\_ Lining (part of panel) 16 \_ Half panels 14 Panel 15 \_\_\_\_ Dee for accessories 26 \_\_\_\_ Saddle flap 18 \_\_ Sweat flap 19 25 \_\_\_\_ Buckle guard 20 \_\_\_\_ Twist or waist 24 \_\_\_\_ Point pocket (for point of tree) 23 \_\_ Cantle Dees for sandwich case \_\_\_\_ Over-girth loop \_\_\_ Skirt \_ Stirrup bar under skirt \_\_\_ Saddle flap Billets \_\_\_ Gullet \_\_\_ Lining (part of panel) \_\_\_\_ Sweat flap

### 2. Western Saddle - Write the correct number by the proper name.

\_\_ Lace strings 5 \_\_\_\_ Seat \_\_\_\_ Stirrup leather keeper \_\_\_\_ Wool lining \_\_ Dee ring 18 \_\_\_\_ Stirrup 17 \_\_\_\_ Skirt 16 \_\_\_\_ Front jockey and seat jockey, one piece \_ Pommel 15 \_\_\_ Dee ring 14 \_\_\_\_ Skirt \_\_\_\_ Lace string \_ Fender Fork 10 \_\_\_\_ Leather flank girth billet \_\_\_\_ Stirrup leather \_\_\_ Cantle \_\_\_\_ Back housing or back jockey Fornt tie strap or cinch strap \_\_ Rope strap Horn


2				
3.				
·				
4.				
	escribe fo			
	escribe fou			
1				
1				
1				
1				
1				
2.				
2.				
2.				
2.				
2.				
2				

1. IN	ame and briefly describe four breeds of norses:
2.	
3.	
4	
4.	
_	
	eeds
	ncentrates are feeds that are high in energy and can be used by horses, cattle, sheep, and hogs. ve four examples of a concentrate:
1. 2.	
3.	
3. 4.	
4.	
rou	ughages are feeds lower in food value and higher in fiber than concentrates. Beef cattle and sheep can us ighages in their diets because they have four stomachs to break down this type of feed. we four examples of a roughage:
1.	
2	
2.	
<ul><li>2.</li><li>3.</li></ul>	

# Date Completed 1. Visit a farm with at least two of the three species of livestock dicussed in this project. 2. Visit a stockyard or livestock sale and price the stock sold. 3. Give one talk or demonstration. 4. Read a horse, cattle, sheep, and hog breed magazine. 5. See a movie or slide set on horses, cattle, sheep, or hogs. 6. Visit a feed store and price three concentrates and three roughages. Sign this Project: 4-H Member Leader

**Extension Agent** 

I. Activities to complete (Must do at least four)